Bistable power PCB relay TRK 28 DP

650 mW rated power (2 coils) or
400 mW rated power (1 coil)
2 pole 8 A , 2 CO contacts
5KV test voltage between coil and contacts
Flammability class V-0



- Small dimensions 29 x 12.7 x 15.7 mm
- Reduced coil power
- Low self-heating (impuls energization)
- Direct instalation on PCB
- Washable version Qc/2
- Extinguishable casing V 0
- Material compliance: RoHS and REACH
- High inrush currents with AgSnO₂ contacts
- Clearance/creepage ≥ 10mm
- High insulation resistance
- Plastic bars packing

Application

Relay TRK28 is a polarized, bistable, electromagnetic relay for DC coil energizing with 2 change-over contacts system. Small dimensions and low self-heating of this relay enable high density of electronic components on PC board.

As a switching element with ability of galvanic separation it is designed to control power devices in industrial automatisation, automobile technique, safety and alarm devices, office equipment and for general purposes. In case of full load on contacts and operating with max. switching rate and max. ambient temperature it is recomended to open the vent hole provided for this purpose, after mounting of relay and completion of the cleaning proces on the PCB.

Technical Data

Contact data

Form	2 Change-over, 2 Make, 2 Break		
Material	Ag Sn O ₂ , AgNi10		
Rated current	8 A		
Rated voltage	250 V AC		
Max. switching power	2000 VA		
Min.switching load	5V DC, 100 mA		
Contact resistance:	\leq 100 m Ω (100mA, 24Vac) - new relay		
Max.operating	360 operations/h - rated load		
frequency	36000 operations/h - min. load		
Capacitance contcont.	≤ 1,5 pF		
Mechanicallife	≥2x10 ⁶		
Electricallife	≥3x10 ⁴ (NO, 250V/8A AC1,		
	at 23 °C)		

General coil data for energizing at 20°C

Rated power: abt. 650 mW (1 coil)

400 mW (2 coils)

Max. coil temperature: 155° C

Operative range: class 2, IEC 61810 - 1

Operate voltage: $U_{op} \le 70\% \ U_{n}$ Release voltage: $U_{re} \le 70\% \ U_{n}$ Minimum energization duration: 20ms

Maximum energization duration: 30s at < 10% DF

Other data

Test voltage (1 min.):

 contact - coil
 ≥ 5 kVrms

 contact - contact
 ≥ 1 kVrms

 adjacent - contact circuits
 ≥ 2.5 kVrms

Creepage distances:

contact - coil ≥ 10 mm

Clearances:

contact - coil ≥ 10mm

Impulse voltage test (1,2/50 μ s):

contact - coil \geq 5 kVimp Operate time at Un: abt. 6 ms Release time: abt. 6 ms Insulation resistance (500 Vpc): $> 10^3$ M Ω

Vibrations resistance (10-200Hz): 5 gn(NO)/3gn(NC)

Shock resistance (11 ms)

functional: 10

gn(NO)/5gn(NC)

destructive: 100 gn

Ambient temperature

for operating: - 40°C to + 85° Protection degree: IP 67, IEC 529

Seal test: (1min), IEC60068-2-17: Qc/2
Extinguishing case: V-0, UL 94
Mounting position: optional
Relay weight: abt. 9,8 g

Unless otherwise stated the relays are wash tight according to Qc2 IEC 60068-2-17, tested with a water immersion test at $70\,^{\circ}\text{C}\,$ for 1 min.

2 coils

Coil Coil		Operative coil voltage range at 20°C		
rated voltage	resistance at 20°C	Operate voltage	Reset voltage	Rated coil power
Un (VDC)	$Rn(\Omega) \pm 10\%$	$Uop \leq (Vdc)$	Ure ≤(V _{DC})	(mW)
3	13.8	2,1	2,1	650
5	38	3,5	3,5	650
12	221	8,4	8,4	650
24	886	16,8	16,8	650

2 coils - operation

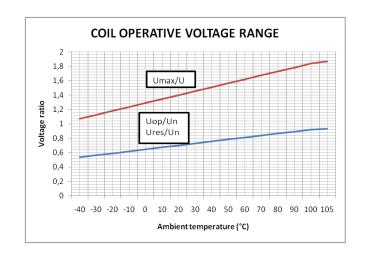
Coil terminal	A 1	А3	A2
Set		+	-
Reset	-	+	

1 coil

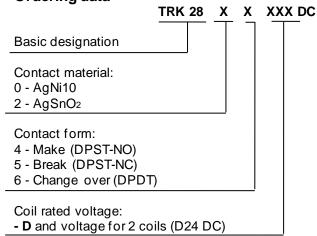
Coil Coil		Operative coil voltage range at 20°C		
rated voltage	resistance at 20°C	Operate voltage	Reset voltage	Rated coil power
Un (VDC)	$Rn(\Omega) \pm 10\%$	$Uop \leq (Vdc)$	Ure ≤(V _{DC})	(mW)
3	22,5	2,1	2,1	400
5	62,5	3,5	3,5	400
12	360	8,4	8,4	400
24	1440	16,8	16,8	400

1 coil - operation

Coil terminal	A 1	A2
Set	+	•
Reset	•	+

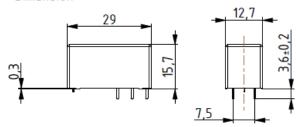


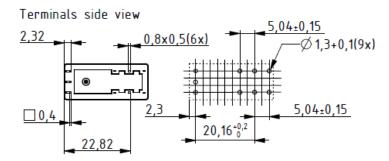
Ordering data

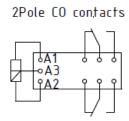


Dimensions and terminals layout









ISKRA-RELEJI d.d.

Štatenberg 88, SI- 2321 Makole SLOVENIA

Commercial department

Tel.:+386 2 803 10 20, Fax: +368 2 803 10 21

E-mail: sales@iskra-releji.si

Producer reserves all rights to alter characteristics at any time without notice. Producer assumes no liability for damage to people or things, caused as a result of the incorrect use or application of its products. All Rights Reserved